


Enabling Routine Characterization of Proteins

Agilent MassHunter BioConfirm software

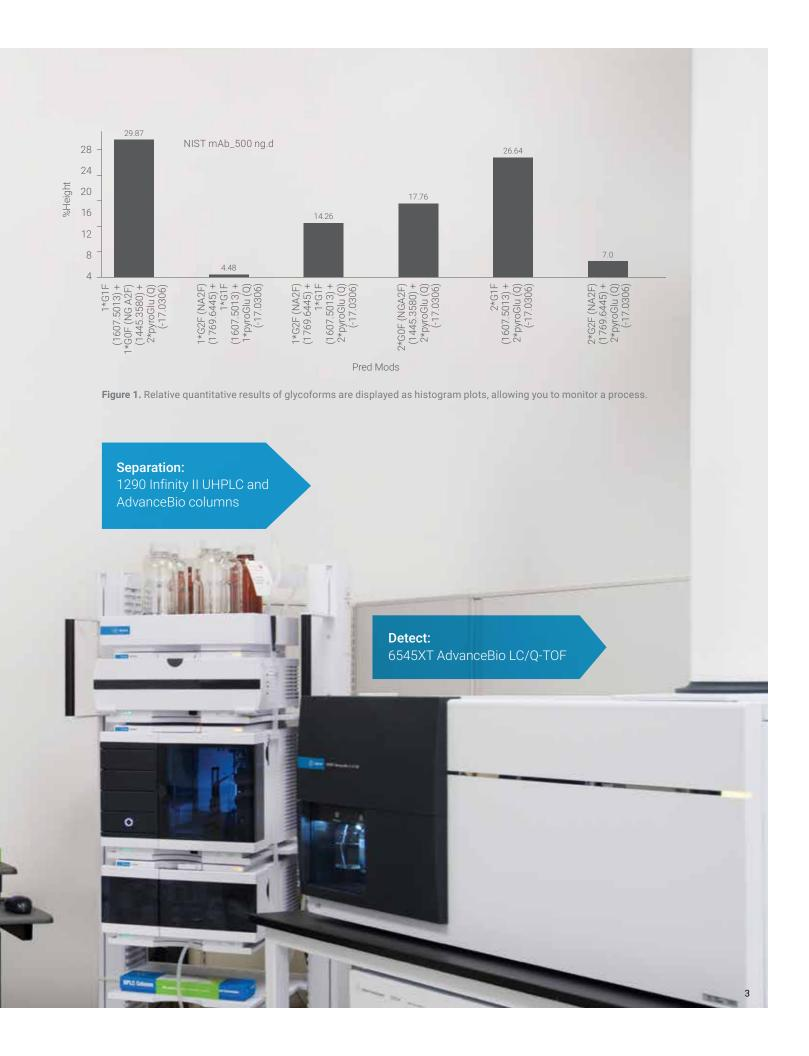


BioConfirm—a Key Component of Your Major Biopharma Workflows

Intact protein analysis

BioConfirm will rapidly deconvolute your intact protein data to determine molecular weights and confirm post-translational modifications (PTMs). PTMs like glycoforms can be labeled on the mass spectrum and inspected by their relative quantitative amounts using tables or histogram plots (Figure 1). Additionally, Cysteine disulfide bonds can either be individually specified in the protein sequence or just the total number listed—speeding up your setup time!





Peptide Mapping

With MassHunter BioConfirm you can perform sequence confirmation with confidence. The peptide mapping algorithm uses MS/MS data to narrow down the list of possible peptides—saving you time from manual inspection. Results are displayed in the Sequence Coverage Map that allows you to review multiple samples (e.g. different digest enzymes) at the same time (Figure 2). In addition, histogram plots enable the comparison of multiple PTMs or conditions. Fast disulfide bond mapping can be used to untangle the scrambling of disulfide bonds in a monoclonal antibody.



Figure 2. The Sequence Coverage Map makes review of multiple samples easy and clearly denotes MS/MS and MS-only evidence of the sequence.

lave	and the same										
CIR.	₩ 🖺										
	Location	₹0	Pred Mods	V-0	File	V-p	%Quant (Height)	V-o	Height	70	4
•	M255 [B\D]	Oxidation (M)		NIST mAb_peptide m			1424		121589		ī
	Sequence	70	Pred Mods	70	Use for %Quant	70	Height	V.			
	LMISR						617051				
	DTLIMISR				2		723330				
	TLMISR.						376143				-
	TLMISR				0		278204				U
	LMISR						220787				
	DTLMISR	0	kidation (M) 4		2		121589				
	DTLIMISR				9		8898				
	TLMISR	0	kidation (M) 3		0		5981				4

 $\textbf{Figure 3.} \ Mass Hunter \ Bio Confirm \ allows \ you \ to \ do \ relative \ quantitation \ of \ modified \ and \ unmodified \ peptides.$

Released Glycan Profiling

Glycans are a challenging PTM to characterize given the diversity in their composition and the need to chemically tag them to get adequate analytical sensitivity. BioConfirm has a Released Glycans workflow that allows for easy setup of the analysis and accommodates many commercial and custom tags. A curated database of glycans is provided that can be easily extended with custom glycans using MassHunter tools.



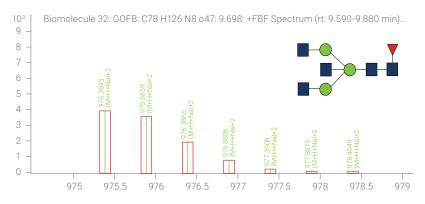
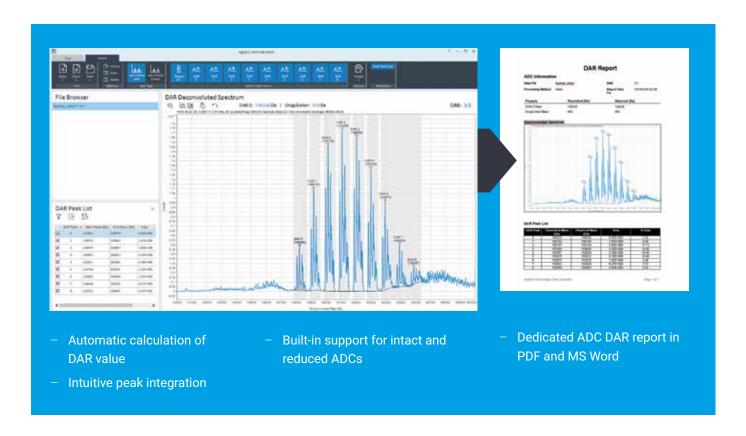


Figure 4. The released glycans results include spectra annotated with the glycan structure and theoretical isotope distribution.

One Click ADC DAR Calculation

The drug-to-antibody ratio (DAR) is a critical quality attribute of antibody drug conjugates (ADCs) that must be carefully monitored during the development process. MassHunter DAR Calculator has been created to rapidly calculate DAR values for both intact and reduced ADCs with minimal user input.

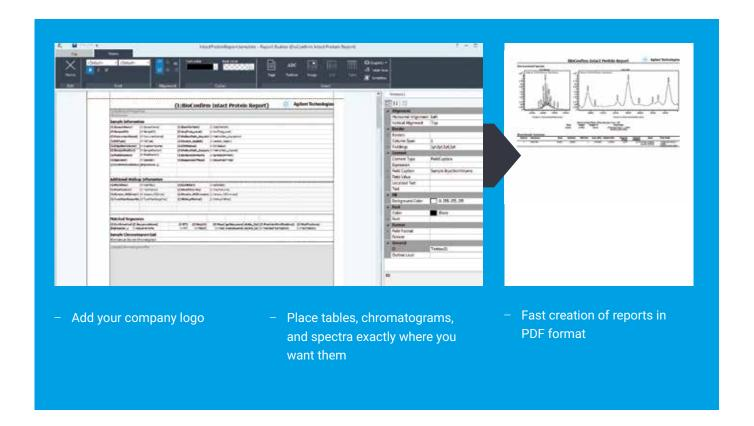


Walkup Software

The MassHunter Walkup environment provides sample submitters access to expert LC/MS capabilities without requiring them to be LC/MS experts. Biologists and Protein Scientists can automatically receive an annotated report with results for intact protein analysis, PTMs, peptide mapping and DAR values while having complete control of the sample's preparation, treatment and storage prior to analysis.

Reports Easily Done Your Way

The PDF Report Builder enables you to create reports in your preferred layout. Templates for all workflows are provided and can be modified to highlight the information that is important to you and your laboratory.



Speeding Up Your Biopharmaceutical Analyses

MassHunter BioConfirm is an integral part of Agilent's biopharma workflows that span from sample preparation to separation and detection through data analysis and reporting. With support for intact protein analysis including glycoforms, peptide mapping using high confidence MS/MS evidence, and the released glycan capabilities, BioConfirm makes characterization of protein therapeutics fast and routine.

Agilent CrossLab Services: maximize uptime with end-to-end support



You can trust Agilent CrossLab service experts to deliver valuable insights and keep your instruments running at top performance. Our industry-leading services—tailored to meet your needs—include instrument migration, application consulting, repairs, preventive maintenance, compliance verification, and education. Ask us how we can support your laboratory today.

Visit www.agilent.com/crosslab

Learn more:

www.agilent.com/chem/bioconfirm

Buy online:

www.agilent.com/chem/store

U.S. and Canada 1-800-227-9770 agilent_inquiries@agilent.com

Europe

info_agilent@agilent.com

Asia Pacific

inquiry_lsca@agilent.com

For Research Use Only. Not for use in diagnostic procedures.

This information is subject to change without notice.

